

ISEMECO skin analyzer is equipped with the SKIN CLOUD AI algorithm which was independently developed by Meicet.

ISEMECO is good partner tool for hospital dermatology, plastic surgery institutions, research institutions, medspa and more professional industry application scenarios. The visually unique portrait interactive system is perfectly adapted to the four-in-one all-in-one mavhine, and supports multi-terminal access at the same time, making the operation more convenient. It is an indispensable machine for various institutions and medspas to attract more customers.

FEATURES



.....

MILLION SKIN DATABASE



9 INTELLIGENT IMAGE ANALYSIS MODES



UNIQUE PORTRAIT INTERACTIVE SYSTEM



SUPPORT MULTI PORT ACCESS

VISUAL ANALYSIS



PREDICTION OF SKIN SYMPTOMS Ē

IMAGE ALGORITHM

SKIN CLOUD



ONLINE REPORT PRINTING

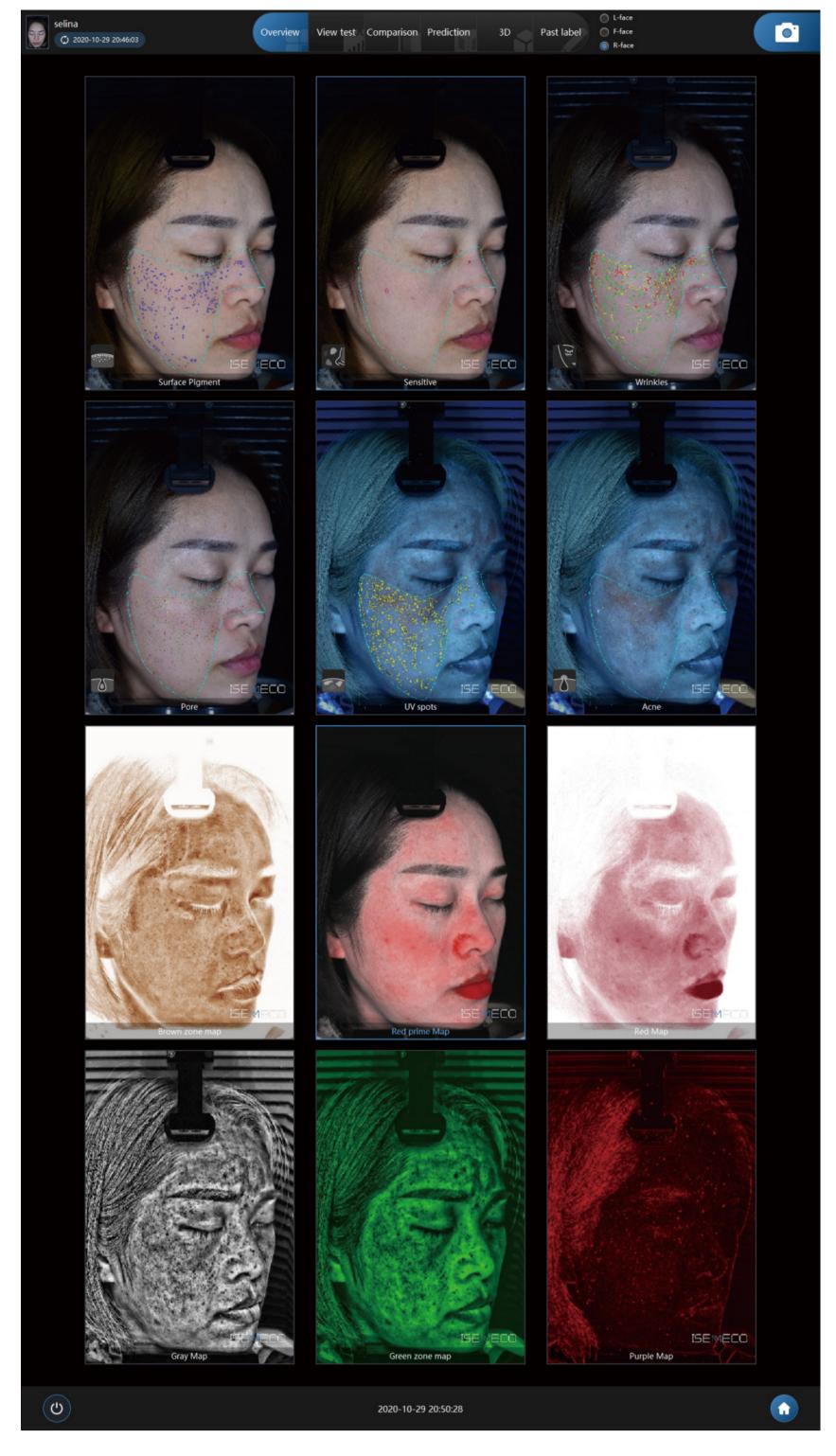


Shooting Angle

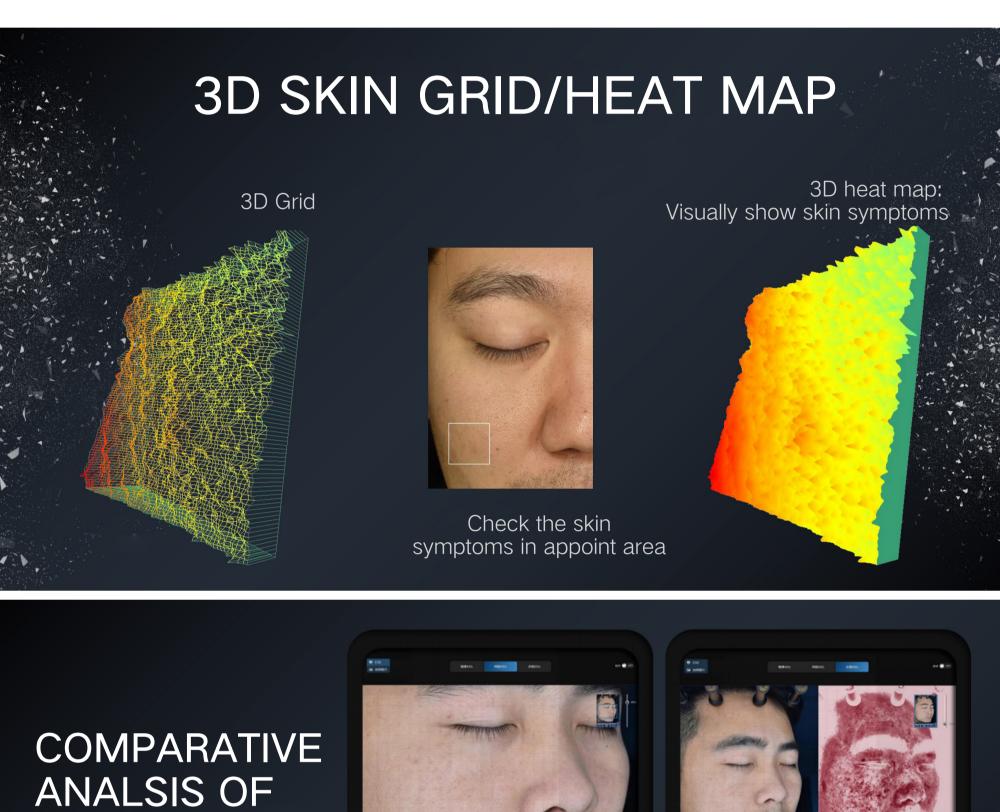
Choose single-angle or simultaneous multiple-angles when shooting photos



The analysis area in the photo can be accurately positioned by adjusting the points in the photo.



Overview of detection symptoms. Those 9 images clearly show the tester's comprehensive skin condition and general skin visible and invisible problems



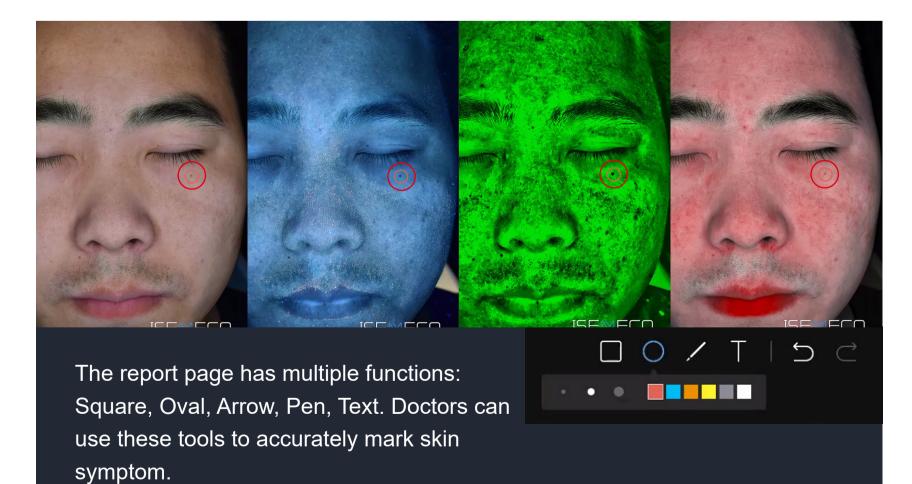
SYMPTOMS






RED BLOOD SILK EXTRACTION



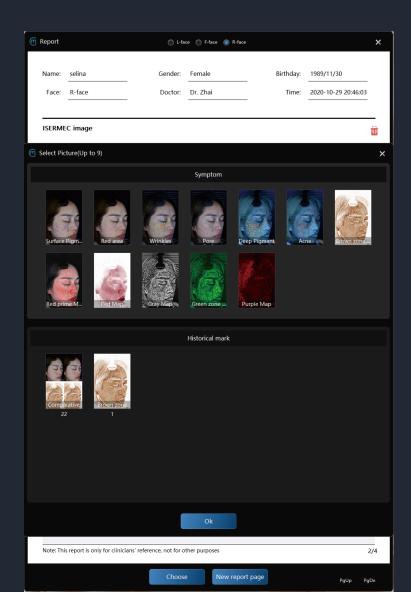


PERSONALIZED REPORT




Personalized report name





Personalized report content



Personalized treatments solution




Skin Analysis Machine

With Concealed hood

- Pear shape design patent
- 24million Pixel ultramicro optical lens
- 20 UV light source imported from Japan
 - Layout design of expert lightsource of chinese academy of sciences The facial light source cover 95%
 - International standard factory prodution

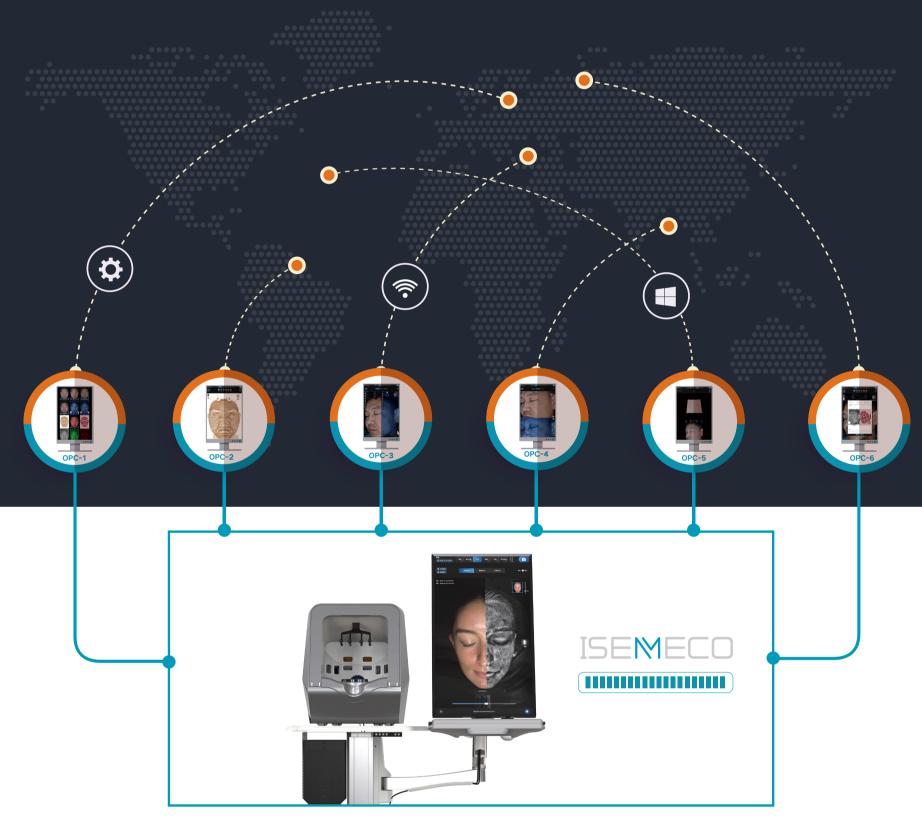
Work Table Lifting Platform

- Working stand-up, relieving pressure on
- spine
 Electric lift regulation, adjust height stable at constant speed
- Height memory function for convenient use
- Adjustable height for various human height
- wide adjustable range of height (700mm-1080mm)
- The display bracket can be adjusted left and right, up and down, applicable to 21.5~31.5 inch display



HD display+PC computer

 Vertical screen: More suitable for presenting face-shaped structural images



SUPPORT MULTI-PORT ACCESS

Maximize resource allocation More professional multi-terminal access interactive system Improve skin consultation efficiency

Independent deployment can open and





Computer Version Skin Analyzer

Ipad Version Skin Analyzer



Contact us for more details and videos Shanghai May Skin Information Technology Co.,Itd Mobile: 0086-18017093770 Email: info@meicet.com